

Superior Solar Conjunction Planning

March 21, 2014

Dan OssingSTEREO Mission Operations Manager
(240) 228-8319



Agenda

- Laws of Conjunction
- Schedule
- Observatory Configuration

Three Laws of STEREO Solar Conjunction

1. Take all reasonable precautions to keep the observatory safe.

Of course, "reasonable" is subject to interpretation and judgment. We will be guided by the usual risk assessment methodology of weighing both probability and impact, which is, after all, the implicit thinking behind "engineering judgment."

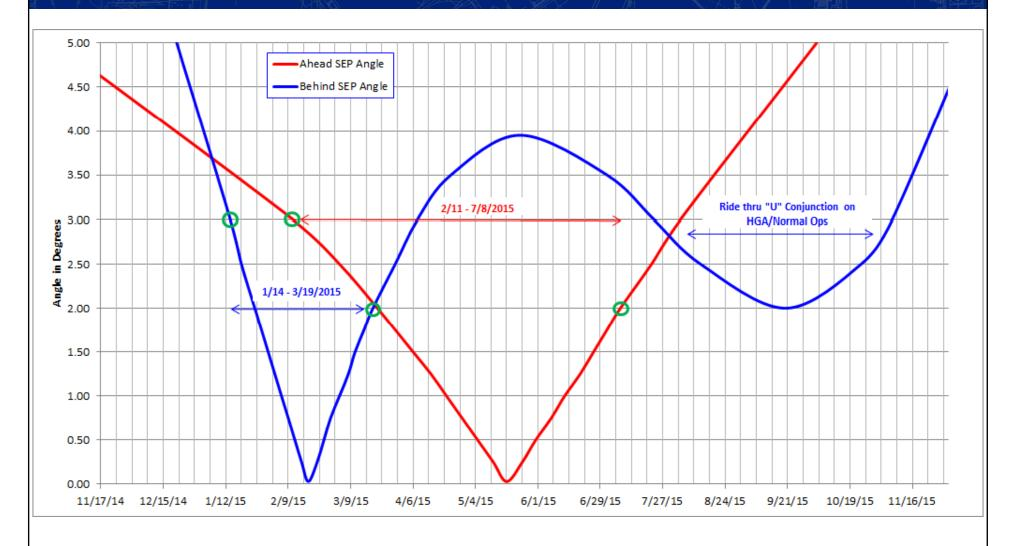
2. Return to normal science operations as soon as reasonably possible. In cases where this law conflicts with the First Law, the First Law takes precedence.

There's that word "reasonably" again. We do not have infinite time and manpower to prepare for conjunction. So, some management judgment is required.

3. Conduct science operations during conjunction, if reasonably feasible. In cases where this law conflicts with the first two, the first two laws take precedence.

We do not have infinite time and manpower.

Sun-Earth-Probe (SEP angle) Schedule

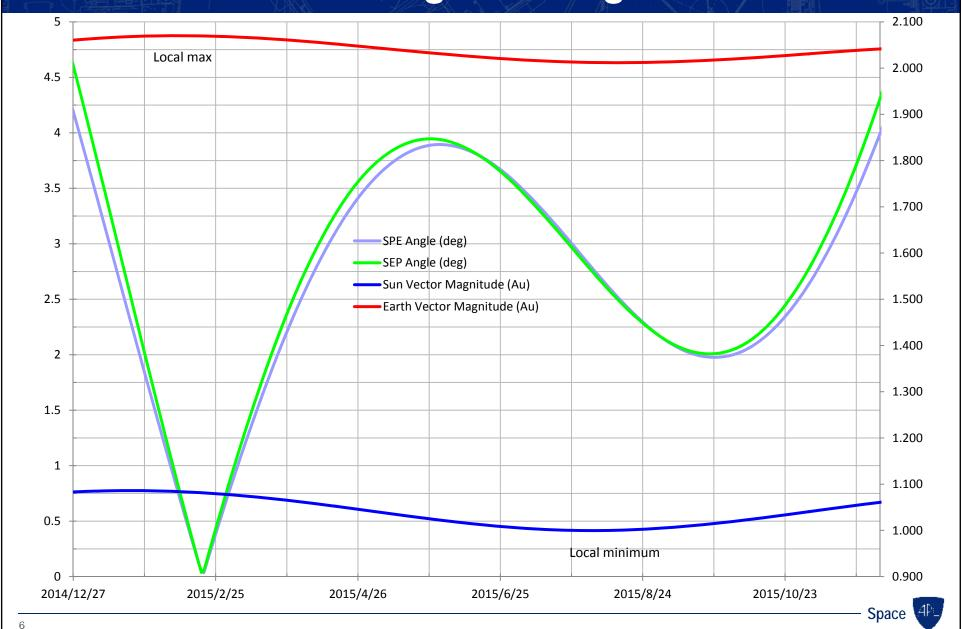


Observatory Schedule

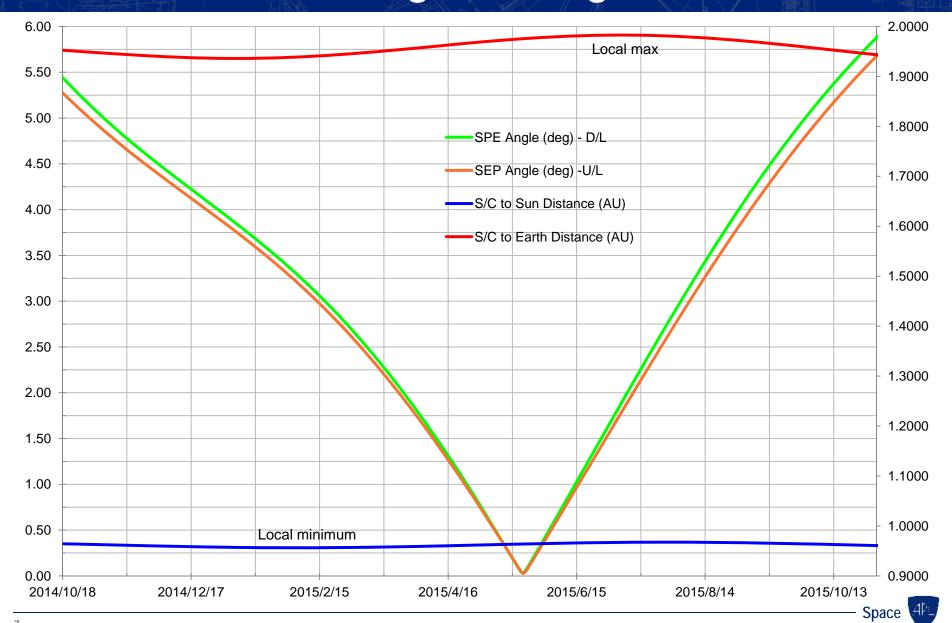
- Sep 2014 Test (both) Observatory Solar Conjunction Configuration
- Jan 14th BEHIND SEP = 3 deg (Feb 11th AHEAD)
 - > Planned power down of all instruments
 - Reconfigure SSR for solar conjunction recording
 - Rehearse observatory entry and exit with DSN
- Jan 25th BEHIND SEP = 2 deg (Mar 23rd AHEAD)
 - > Communication link will be suspect
 - > Daily monitoring till loss of communications
- Feb 18th BEHIND SEP = 0 deg (May 20th AHEAD)
 - > Observatory flips to keep –Z axis pointed at Earth
- Mar 11th BEHIND SEP = 1.5 deg (Jun 27th AHEAD)
 - > MOps begins daily monitoring to establish communications
 - > Playback SSR data & reconfigure SSR for science recording
- Mar 19th BEHIND SEP = 2 deg (Jul 8th AHEAD)
 - > Begin powering and reconfiguring of all instruments



STEREO BEHIND Range and Angles



STEREO AHEAD Range and Angles



Observatory Configuration During Solar Conjunction

- 72-hour reset sequence hard command loss timer
 - > All instruments powered off, cannot change
 - Reboot of C&DH, G&C, PDU, transponder, etc.
 - SSR will retain data across resets
 - > IMUs remain off (fault protection can power on if needed)
- Throwing EA Bypass switch to enable use of HGA and reduced gyro operations
 - > C&DH and G&C FSW in use (as it has been since launch)
 - > Telemetry downlinked via the LGAs cannot be received at 2 AU, even with 70m dish
- Observatory rotating, at 5 deg/min, about the Sun line
 - Allows for momentum buildup to be distributed evenly thereby reducing likelihood of autonomous momentum dumps
- Instrument operations are possible subject to severe constraints:
 - > C&DH can only issue power-switching commands (& shutdown warning command)
 - No configuration commands, no code-patching commands, and no stored command buffer usage
 - Interface heaters on if instrument is off
 - SSR will record sufficient housekeeping data to reconstruct instrument interface thermal performance

Observatory Configuration Exiting Solar Conjunction

- At SEP = 1.5 deg, autonomy rule will stop observatory rotation and point HGA at Earth
 - > Daily 5 hour 70m DSN tracks
 - For solar scintillation effects, RF performance has been shown to be better using higher data rates (> 10 kbps)
 - > Receipt of one command will reset hard command loss timer to zero.
 - Need one command received every 72 hours to prevent further resets.
 - > Playback SSR and reconfigure for science operations
 - > Once command link is stable, begin powering on instruments

